2022 SPRING FAST FACTS*

EVERGREEN VALLEY COLLEGE | WWW.EVC.EDU

*AT CENSUS Source: - CROA Data warehouse

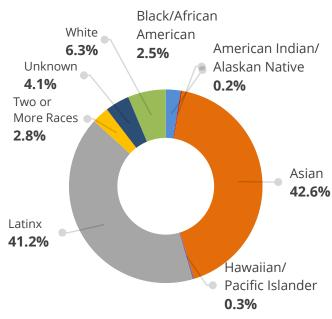
STUDENT ENROLLMENT

Headcount	7,123
Full-Time Equivalent	1,909

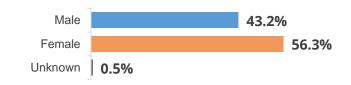
FIVE-YEAR TREND (HEADCOUNT)



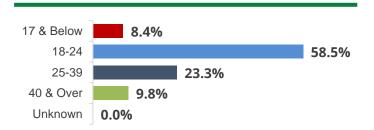
STUDENT ETHNICITY



STUDENT GENDER



STUDENT AGE



NUMBER OF SECTIONS OFFERED

Credit	742
Non-Credit	10

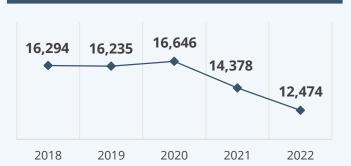
STUDENT CREDIT LOAD

Full-Time	32%
Part-Time	68%

DISTRICT SPRING ENROLLMENT

Headcount (unduplicated)	12,474
Full-Time Equivalent	3,429

DISTRICT FIVE-YEAR TREND (HEADCOUNT)



DISTRICT ENROLLMENT BY RESIDENCE

Cities with the most Students

10,041	80.5%
351	2.8%
231	1.9%
207	1.7%
147	1.2%
138	1.1%
122	1.0%
89	0.6%
1,148	9.2%
	351 231 207 147 138 122 89

DISTRICT (2021-22) ANNUAL ENROLLMENT

Headcount (unduplicated)	21,984
Full-Time Equivalent	9,225