

Student Voice




# FALL 2019

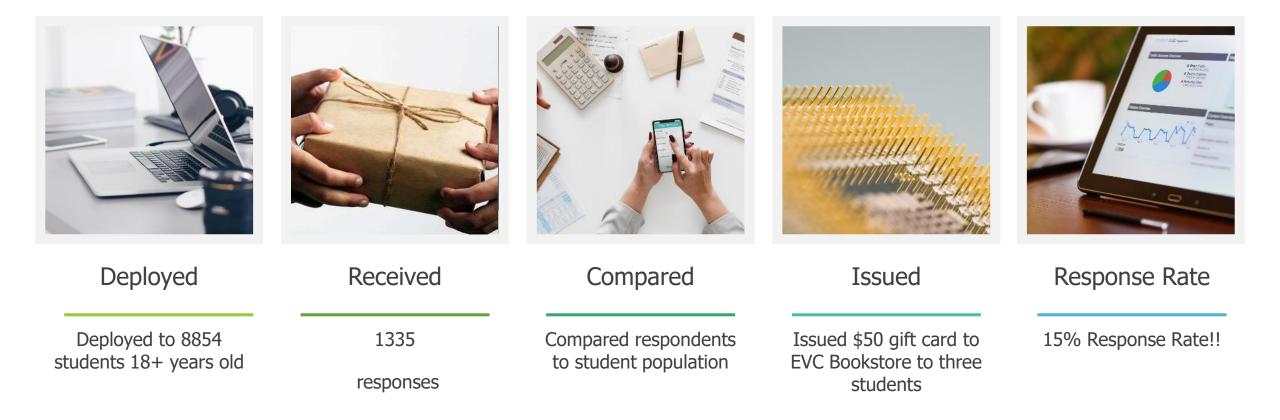
Office of Research, Planning & Institutional Effectiveness

# Purpose of the Survey

- Measure Campus Climate
- Early, Early Alert for Math and English
- Measure Transfer Readiness
- Collect Data on Institutional Learning Outcomes
- Measure Technology Use



### Respondents



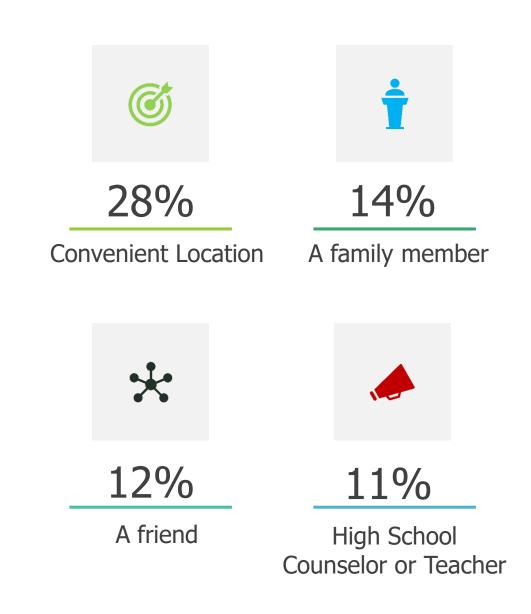


# Demographics of Respondents vs. Campus

<b>Gender</b> Female Male	Respondents 68% 32%	College 55% 45%
Race/Ethnicity		
American/Indian	20%	0%
Asian	29%	40%
Black	2%	2%
Pacific Islander	0%	0%
Latina/o	46%	41%
Two or more	3%	3%
Unknown	17%	7%
White	4%	6%

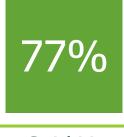


# Why did you choose to attend EVC?





# Are you planning on transferring?



Said Yes

When? 36% Not Sure 23% Fall 2020 12% Spring 2020 30% Later than Fall 2020

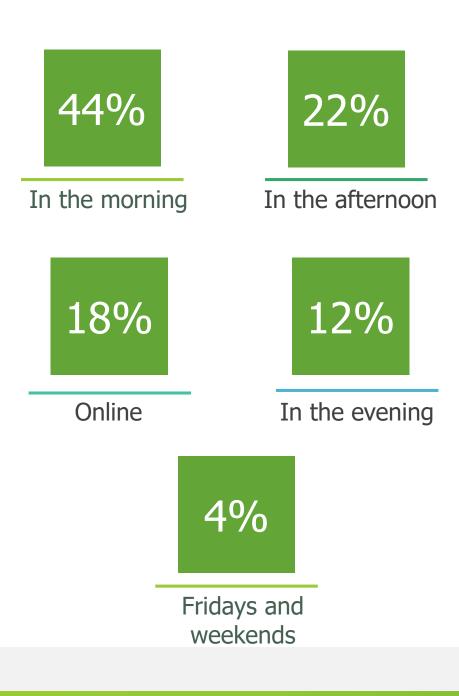
Where? 57% to CSU 32% to UC 11% Private Out of State



# Are you taking transfer level math or English?

28% Are taking Transfer Level English
14% Said the class is too hard
85% Said the class is just right
29 Early, Early Alert letters sent before Census Day

27% are taking Transfer Level Math
23% Said the class is too hard
75% Said the class is just right
38 Early, Early Alert letters sent before Census Day

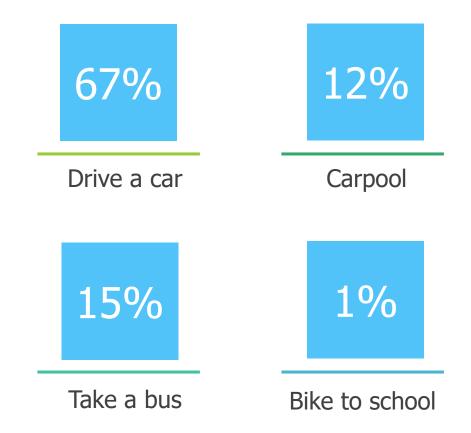




# When do you prefer taking classes?



# How do you get to class?



Attend activities and events	28%
Go to tutoring	26%
Attend faculty office hours	18%
Attend student clubs	14%
Work on campus	11%




# What do you do on campus other than go to class?

# What mobile device do you bring to campus?

58% smart phone32% laptop computer9% tablet

### What social media platforms do you use? 36% Instagram 26% Facebook 19% Snapchat







# How do you prefer to be contacted?

INSTITUTIONAL EFFECTIVENESS

American Honda Motor Co., Inc.

fessional Automotive Career Trainin

# Students have generally been treated with respect by:

	Strongly Agree/Agree
Instructors	98.73
Students	97.53
Staff	96.46
Administrators	96.03
Counselors	93.87
Librarians	98.71
Other staff	97.67

# **Student Experience at EVC**

There is an opportunity for success

#### 120 100 97.56 95.87 95.11 80 88.17 87.17 85.46 85.49 76.68 60 40 29.27 20 0 I feel welcome at I epxerience a I have developed EVC cares about Because of my I have a clear I feel supported I feel supported My instructors EVC sense of a supportive make me feel background, I educational goal by counselors at by instrutors at me as an community at relationship with individual welcome to feel isolated at FVC FVC EVC an EVC discuss things EVC with them instructor, counselor or staff member

#### **Strongly Agree or Agree**

## How many hours do you work?

# 32%

#### Part-time

15-34 Hours per week

# 29%

I don't work

0 Hours per week



Part-time

1-14 Hours per week **18%** 

Full-time

35 or more hours per week

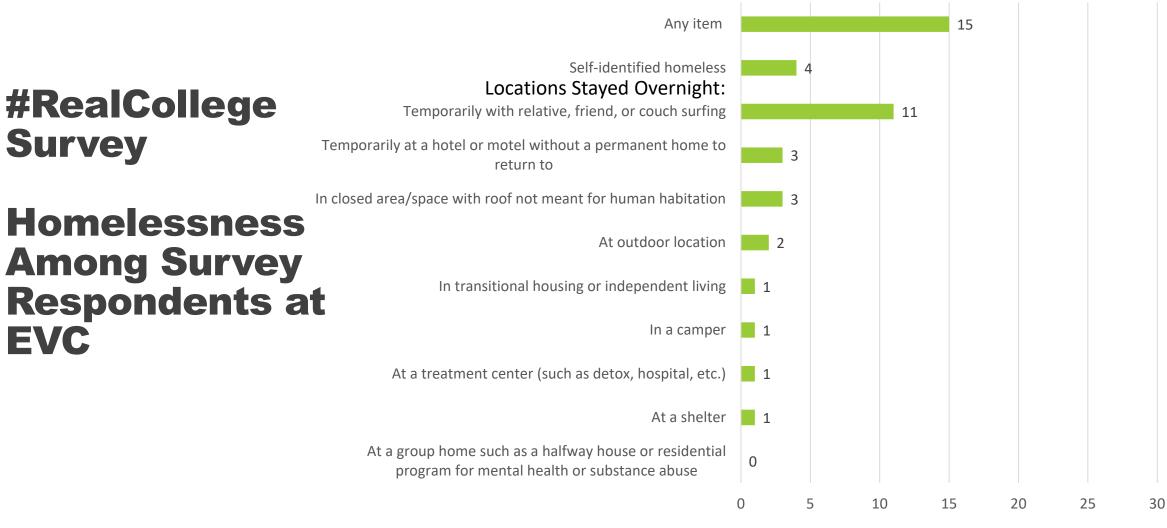


Have any of these challenges had an impact on your ability to stay in college?

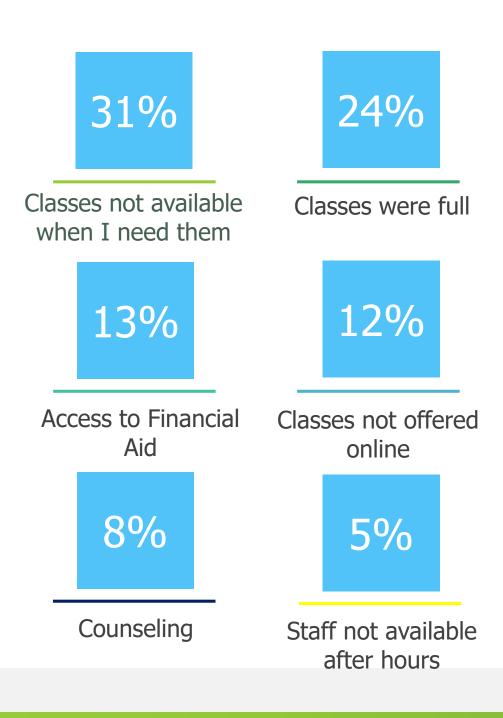
Financial Problems	21%
Cost of Textbooks	17%
Family Responsibilities	15%
Job pressure (time conflicts)	14%
Mental Health Issues	8%
Transportation problems	8%
Housing Problems	6%


# What is your current housing situation?





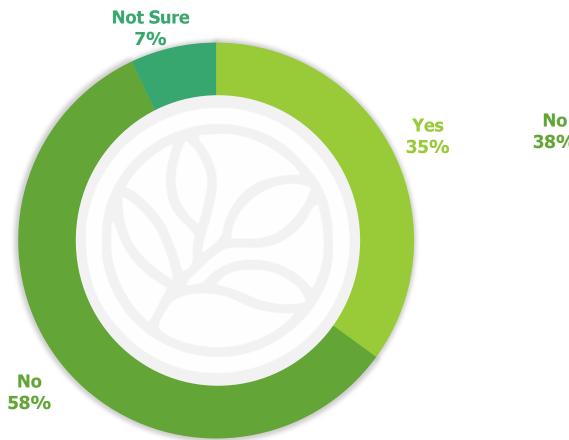
Percentage Endorsing Statement





# What challenges at EVC have made it hard to stay in college?

#### AT LEAST ONE OF THE STUDENT'S PARENTS EARNED A COLLEGE DEGREE



#### IS ENGLISH YOUR PRIMARY LANGUAGE?



# **Institutional Learning Outcomes**

To what extent do you think EVC education so far has contributed to your knowledge, skills and abilities in the following areas:				
ILO		A lot/some	A little/None	
1	Listening actively and respectfully	89%	11%	
1	Speaking coherently and effectively	85%	16%	
2	Analyzing and evaluating relevant information	89%	11%	
2	Making better decisions and solving problems	87%	13%	
5	Being creative	79%	21%	
4	Understanding and demonstrating social and civic responsibility	83%	17%	
5	Understanding personal responsibility	88%	12%	
4	Understanding environmental responsibility	82%	17%	
5	Becoming a more productive citizen	81%	19%	
4	Respecting individual and cultural diversity	89%	11%	
1	Gaining interpersonal and intercultural communication skills	88%	12%	
4	Respecting ideas and values in other cultures	90%	10%	
5	Managing resources (such as time and money) in order to advance my personal and career goals	81%	19%	

#### INSTITUTIONAL EFFECTIVENESS

# **Qualitative Data**

LOTS of it!! About Counseling (N=21) Parking (N=13) Instructors (N=23) Overwhelmingly positive about EVC! (N=98)

### **Testimonials**

### "

"

My educational experience, so far, has been very enlightening for me.

Student A

### "

""

I like how the teachers I've had so far are nice and seem enthusiastic about the subjects that they are teaching.

Student C

### "

"

EVC is amazing!

Student B





### Jacqueline Honda

Dean of Institutional Effectiveness & Research



### Hazel De Ausen

Research Analyst



### Andrew Nguyen

Program Assistant

# Thank You!